



The Ultimate Wood Burning Fireplace? This beautiful stone fireplace features the Fireplace Xtrordinair 36 Elite with the elegant gold single door and cast andiron option.







The beautiful Grand MantleTM and Hearth Classic's tile face and hearth makes a wonderful addition to any Fireplace Xtrordinair.

See your Fireplace Xtrordinair dealer for more information on Grand Mantles and Hearth Classic products.

The Ultimate Fireplace

The Original Gold Arched Fireplace[™]

ireplace Xtrordinair (sometimes called the FPX) the "Original Gold Arched Fireplace", introduced the trademark product shape of the parallel arches, the arched viewing area and the parallel arched face over a decade ago. The unique design of the delicate lace pattern concealing the air intake and heat exchanger, and the arches have identified Fireplace Xtrordinair to thousands of discerning homeowners all over North America.

Nothing Matches A Real Log Fire

hen you enter a home, what's the one thing that makes you feel instantly welcomed and relaxed: the cheery crackle and dancing warm flames of a real log fire on the hearth.

The fireplace has always been the heart of the home. The mood it inspires sets the stage for all our fondest memories of romance,



family sharing and festive gatherings around the fireplace. This wonderful ambience is threatened by society's need for efficient use of fuel and a cleaner, healthier environment.

The fireplace of old, and most manufactured fireplaces, cannot meet these demands. Any heat generated by a traditional fireplace goes up the chimney and not into the home.

The solution is Fireplace Xtrordinair. This state-of-the-art fireplace design, available in two different sized models, provides the warmth, romance and beauty of a traditional hearth without heat loss and air pollution. The Fireplace Xtrordinair is installed as a zero clearance fireplace, and has an enviable overall efficiency rating up to 73%. It is certified by the EPA as a clean burning, environmentally responsible heating appliance.

The Furnace That Looks Like A Fireplace

he Fireplace Xtrordinair is designed to maintain the aesthetic appeal of the fireplace while delivering up to 76,700 BTU's/hour, through a decorative grill built into the face design, framing the fire and enhancing your home decor. Other heat-circulating fireplaces require large unsightly louvers or highly visible vent boxes above the fireplace opening, sacrificing the traditional hearth look.

The Fireplace Xtrordinair features

sleek lines and large glass doors for an expansive view of the fire. Optional gold plating on the face and door add a dramatic flair. **Only Fireplace** Xtrordinair creates such a uniquely beautiful, versatile look in a high BTU output fireplace.



Unique Positive Pressure Heating System

ne of the unique design features of the Fireplace Xtrordinair is that you can use fresh air which is drawn from outside the home for both combustion and heat transfer through a unique concept called 'Posi-Pressure'. Posi-Pressure technology draws outside air into the cavity around the fireplace, heats it, and circulates it throughout the home via a quiet, remote blower. The heated air naturally 'seeks out' and penetrates cold spaces. warming the entire home evenly while 'sealing' cracks, leaks and other drafty spots by preventing cold air Cool Air Intake for Fireplace Shell and Chimney infiltration. Outside Air for Combustion & Posi-Pressure Distribution

Illustration depicts typical heat distribution of heated air in a home. Heating capacity and room temperature may vary due to location of fireplace, degree of insulation, tupe of fuel and fuel moisture content.

Home Air Recirculator

Tou also have the option to install the powerful blower within the home and use the Fireplace Xtrordinair as a Home Air **Recirculator**, that provides a circulation of heated air throughout the home.

No Fireplace Burns As Clean As Fireplace Xtrordinair

source of heat for vour home shouldn't be a source of pollution for our environment. The Fireplace Xtrordinair utilizes the latest catalytic technology to reduce emissions by 90% compared to conventional fireplaces. A catalytic combustor reduces the temperature at which smoke ignites, causing it to burn before it leaves the firebox.



Unlike most fireplaces, the Fireplace Xtrordinair surpasses the EPA's strict emissions standards for wood stoves - in fact, emissions are as low as 2.3 grams of particulates per hour for the Model 36 Elite and 2.5 grams for the Model 44 Elite!

Fireplace Xtrordinair produces more heat than any other manufactured fireplace. (Environmental Protection Agency).

1500 1

UNITED TO THE OWNER OF THE OWNER

NAME AND ADDRESS OF ADD

AN MA

THE CONTRACTOR OF THE PARTY

TYTY YYT U

The model 44 Elite fireplace adds a distinctive flair to the beautiful stone design of this home.

Unmatched Beauty

The Fireplace Xtrordinair is designed to meet your architectural needs by blending with the interior of your home rather than looking like an add-on.

The double door style is a classic, equally at home in the country or when gracing a contemporary living room. This fireplace is flush to the wall, which saves valuable floor space in a room.

The fireplace face is available in a choice of the traditional arch or the bold rectangular style. Either design accommodates standard brick dimensions without cutting and works equally well with stone, marble or tile for that custom touch.

The controls for fan, air adjustment and damper are subtly incorporated in the face of the unit itself for easy access.

The standard heat resistant finish for the doors and face is a rich metallic black. Your dealer can offer a wide assortment of decorator colors as well.



The upgrade finish for the fireplace is an elegant 24 karat gold plating over polished nickel. The gold does not require polishing and will not discolor from normal operation*. Combine gold and metallic black components for a striking contrast or feature the total gold finish for a stunning high impact fireplace.



Cast andiron available with single door option

The 36 Elite offers a single gold or black door option. This adds real impact to the overall look of the 36 Elite, making it the largest glass viewing area of ANY heat producing fireplace. Also available with the single door option is the decorative cast andiron that fits within the firebox. This beautiful feature adds an exciting new dimension to the flames. nother beautiful benefit of the Fireplace Xtrordinair is the size of the logs the unit can burn (up to 32" on model 44 Elite). The large capacity firebox features large doors that provide a huge unobstructed view of the beautiful, soothing flames.

WOOD LENG	THS
Model 36 Elite	24″
Model 44 Elite	32"

Preventional terms of the most beautiful feature of the Fireplace Xtrordinair is its value. Despite the fact that the Fireplace Xtrordinair is constructed of superior components and features, and the performance ratings are superior to every other certified fireplace, the cost of the installed system



is surprisingly competitive. The reason is simple, the air cooled chimney system approved for the Fireplace Xtrordinair may cost 50% less than chimney systems required on other high heat output fireplaces. This dramatic breakthrough is due to the effectiveness of the unique heat exchange Posi-Pressure system. This system delivers most of the heat generated into the home rather than up the chimney. Dollar for dollar, you will not find a better, more cost effective way to efficiently heat your home with wood!



Black Door/Black Face



Gold Door/Black Face



Black Door/Gold Face



Gold Door/Gold Face

*Gold can be damaged by overfiring, cleaning chemicals or abrasive polish, consult your dealer for the proper care and cleaning of the gold doors and face.



here has never been a fireplace made that compares to Fireplace Xtrordinair in all the performance categories, efficiency, emissions and BTU output. One of the most critical of all performance characteristics of any heating appliance is the "overall effi-

Overall Efficiency is turned into use-ful heat. The Fire-

ciency". This important data tells you how much of the energy generated by combustion

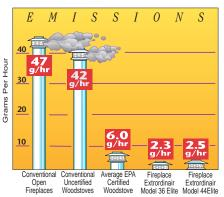
place Xtrordinair is rated by the Department of Environmental Quality (DEQ) in Oregon as having 73% on the model 36 Elite. This is the highest rating ever achieved by a wood burning fireplace, in fact much higher than most E.P.A. certified wood stoves.

How The Fireplace Xtrordinair Works.

A single air control (1) regulates the burn rate of the fireplace. As the fresh air is directed to the primary combustion zone of the fire, it is drawn evenly across the glass by a sophisticated air wash. (2) This air wash is designed to help keep the glass clean during higher operating settings.

An additional boost to the primary fire is achieved by air inlets (3) near the base of the huge firebox. This combined air entry allows for aggressive and easy to light fires.

There are two EPA approved methods for reducing emissions in certified wood burning appliances, one being non-catalytic High-Tech design, the other using catalytic combustors. The Fireplace Xtrordinair features catalytic Technology. The catalytic combustor (4) is a ceramic honeycombed block that is coated with a mixture of palladium and platinum.



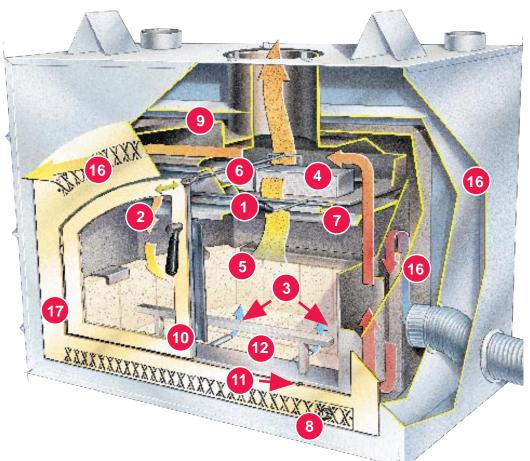
The combustor is designed to ignite any unburned volatile gases that would otherwise pass up the chimney as smoke. The catalyst in the combustor actually lowers the temperature at which gases burn, thus allowing the appliance to burn efficiently over the complete operating range and producing more useful heat.

The huge size of the refractory lined (5) firebox (4.3 cubic feet on model 44 Elite & 3.7 on the model 36 Elite), combines a large fuel load with the burn characteristics of the catalytic combustor for longer, more efficient burn times than those found in any High-Tech stove or uncertified fireplaces.

(9) Heavy gauge, welded steel firebox construction and rigorous Underwriters Laboratory (UL) safety testing by Warnock Hersey insure complete peace of mind.

(10 Large double doors frame the largest ceramic viewing glass available in any heat producing fireplace.

Model 36 Elite Door Size:	28" x 36"
Model 44 Elite Door Size:	32" x 44"



A catalytic by-pass mechanism (6) is designed to prevent smoke spillage during refueling and allows for quick, effortless firestarting by allowing a direct unobstructed path for the flue gases during start-up.

The heavy baffle plates (7) increase the time the unburned gases stay in the firebox, allowing them, when mixed with fresh oxygen prior to entering the catalytic combustor, to increase efficiency and lower emissions.

(8) The variable speed blower control allows you to adjust the amount of heated air circulation your home requires.

Model 36 Elite Zero Clearance Fireplace

(11) The blower micro-switch adds safety by instantly turning off and on the blower system when you open and close the doors to add wood.

(12) The log retainer allows you the ability to load a large amount of wood without it rolling back out.

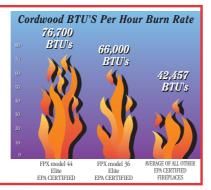
NOTE: If you purchase the single gold or black door you will also receive the cast decorative and iron.

<u>Heats Like A Furnace</u>

Highest **BTU** Output of Any Phase II **Certified Fireplace**

The Fireplace Xtrordinair is one of the cleanest burning and the highest BTU output appliances ever certified.

The Posi-Pressure System



This graph represents both Fireplace Xtrordinair models and other certified fireplaces ed in the 1998 EPA listing of Phase 2 Re

Fresh outside air is drawn through a remote, guiet 388 cfm blower (13) to pressurize the house, and provide outside air for combustion. A washable air filter (14) keeps incoming air clean. The barometric damper (15) prevents cold air transfer into the heat chamber when your fireplace is not in use. Outside air is circulated around the entire firebox (16) for maximum heat transfer before being directed through the decorative face outlets to pressurize your home with fresh heated air. The finish face (17) is removable and comes from the factory either gold plated or with a metallic black paint finish. Check with your dealer for custom paint colors they may offer.

All Models of the Fireplace Xtrordinair Also Feature...

- Built-in thermodisc for automatic control of the blower.
- 8 foot electrical leads for the blower (8' extension with junction box are available).

This quiet, remote 388 CFM blower enables practical use of the fireplace in the family room or the most formal living room.

Specifications & Space Requirements

Features & Specifications	Model 36 Elite Zero Clearance	Model 44 Elite Zero Clearance		
EPA Phase II Approved	YES	YES		
Overall Efficiency*	73%	72%		
Heating Capacity	Up to 2,500 Sq./Ft.	Up to 3,000 Sq./Ft.		
Emissions**	2.3 Grams/Hour	2.5 Grams/Hour		
Maximum Burn Time $^{\Delta}$	10 Hours	12 Hours		
Flue	8" Opening I.D.	8" Opening I.D.		
Overall Width†	42"	48"		
Overall Depth	27"	27"		
Firebox Capacity	3.7 Cubic Feet	4.3 Cubic Feet		
Wood Size	24"	32"		
BTU Output Cordwood	10,300 to 66,000 Per/Hr.	10,700 to 76,700 Per/Hr.		

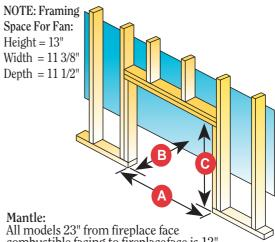
*DEQ Method **EPA Method †Not Including Faceplate

△ Emissions, Efficiency, Heating Capacity and Burn Time may very depending on actual home floor plan, type of fuel used, and moisture content. Emissions BTU Output based on burning cordwood Efficiency numbers are based on Oregon Dept. of Environmental Quality test standards.

Framing Specifications

	A	в	С
	WIDTH	DEPTH	HEIGHT
Model 36 Elite	43"(54"*)	26" (37 1/2"*)	45 1/2"
Model 44 Elite	50" (61"*)	26 1/8" (37 5/8"*)	50 1/2"

* Use these measurements if you are installing unit in an outside chase. This includes room for the blower in chase.

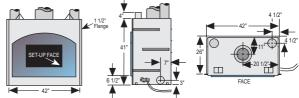


combustible facing to fireplaceface is 12".

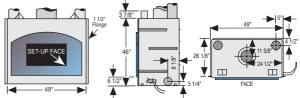
Hearth: All models require a 20" non-combustible hearth.

Chimney: Temco 82 Series, Superior TF8, FMI 8HT, Marco 8D

Model 36 Elite Zero Clearance Dimensions



Model 44 Elite Zero Clearance



The dimensions and clearances on this page are for reference only! Refer to Owner's Manual for operation and exact specifications prior to installation.

- Mason's set-up face provided on the fireplace during installation to prevent damage to the decorative faceplate.
- 3 blower duct locations for a wide selection of blower installation options.
- Unit comes with universal chimney adaptor.
- Flex duct for blower included.

15

Flex duct and cooling vents for fireplace included.



Flexible Installations

ever has adding the value, beauty and warmth of a glowing hearth been easier or more versatile. The Fireplace Xtrordinair is a perfect fit in new construction or remodeling. Choose from exterior wall or interior chase installation - a great way to showcase the hearth within the room. The Fireplace Xtrordinair is equally at home in corner or straight wall installations. Flush or recessed face configurations, and raised hearth offer even more versatility.

The only limit to finishing the Fireplace Xtrordinair is your imagination. Whether you choose tile, stone, brick, marble or stucco, your installer can create the fireplace of your dreams.

Your Fireplace Xtrordinair dealer can show you a selection of mantles, manufactured by Grand MantlesTM, in a broad array of wood types and unique styles and beautiful pre-made tile faces and hearth pads by Hearth ClassicTM. Ask your Fireplace Xtrordinair dealer for details on both these easy to install options.

In new construction and remodeling alike, the extraordinary efficiency, clean burn and high BTU output of this unique home heating system offers a fireplace unparalleled in performance and value. Invest in a whole new way to heat with wood with the only EPA certified Posi-Pressure fireplace - Fireplace Xtrordinair.



Your Authorized Fireplace Xtrordinair Dealer Is...

Travis Industries, Inc. • Kirkland, Washington USA See the complete line of Fireplace Xtrordinair wood and gas products on the Internet. http://www.hearth.com/travis

Fireplace Xtrordinair Models 36 Elite & 44 Elite are tested to U.L. 127, U.L. 1482 and U.L. 907 standards by Warnock Hersey Professional Services, LTD. I.C.B.O. #NER-219.

Tested and certified to E.P.A. Phase II by Omin Testing Labs.

We reserve the right to improve our products at any time and without prior notification • Copyright © 1998 • Printed in the USA